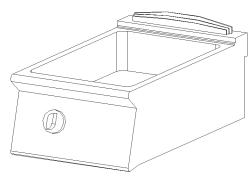


## **BM720T**

## **ELECTRIC BAIN MARIE - COUNTERTOP VERSION**



Exteriors made of steel throughout

1.2mm thick top

Tanks with rounded corners and edges designed to accommodate GN 1/1 + G/N 1/3 containers

Supplied with separating bars for gastronorm containers for different layouts Water filling tap inside tank

Water ball valve drain

Silicone coated wire heating elements anchored under the bottom of the tank for ease of cleaning

Thermostat temperature regulation (0° to 90°C)

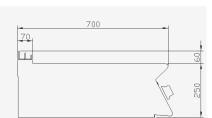
## General technical data

Dimensions: (mm) **400x700x250** 

Volume: (m³) 0

Weight:: (Kg) 0





## **Electrical connection**

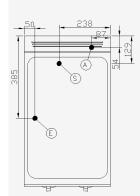
kW **1,1** 

Power supply voltage

230V/1 50/60Hz

Cold water connection 3/4"

Water drain 1/2"



- (G) GAS INLET
- (E) ELECTRICAL PLUG
- (A) WATER INLET
- (C) HOT WATER INLET
- (F) COLD WATER INLET
- (S) WATER DRAIN