



Combi Electric Oven - 20 GN 1/1





TECHNICAL FEATURES

- Heating of cooking chamber with high performance INCOLOY heathing elements.
- · Rapid chamber ventilation system.
- Inverter-controlled fan with 6 different speeds.
- Immediate shutdown of the fan rotation by opening the door.
- Steam production by INSTANT mode.
- · Super Steam: two different humidity levels
- · USB port for uploading and saving recipes and for firmware updating.
- · Double-glazed ventilated door (panels can be opened for easy cleaning).
- · Cooking chamber lighting with LED.
- · AISI 304 cooking chamber with coved corners.
- · Height adjustable feet.
- · Single control by means of just one jog/dial encoder knob.
- · Motorised vent valve opening.

STANDARD EQUIPMENT

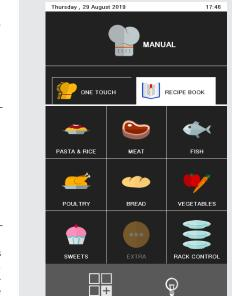
- · Retractable hand shower
- Automatic washing system (Liquid detergent)
- Trolley 2025106
- Wi-Fi

OPTIONS:

- · Optional rack for 60x40 trays.
- Core probe 6000124

USER INTERFACE:

TOUCH SCREEN PANEL 7"



(P)

- Temperature control from 50° to 300°C.
- Time control from 1'to120'; infinite function.
- Cooking modes: convection, steam, combi convection/steam.
- Preset cooking programmes. Possibility of controlling 9 cooking phases for each programme
- "One Touch" cooking mode: immediate start of the cooking cycle with "one touch programs"
- Delta T cooking.
- Cooking with probe.
- Multi level cooking with "Easy service".
- Recipe tuner
- Super Steam.
- Cooldown during cooking.
- Hold function.
- Regeneration function.



To start with a single move the preferred recipes selected and memorized by him with the icon and the name he prefers.

RecipeTmer

The RecipeTuner interface makes it possible to modify and personalise the various programs simply and intuitively. RecipeTuner changes according to the type of cooking set, to regulate cooking, browning, degree of humidity and of leavening.

EasyService

level control cooking

The new Rack Control enables different dishes to be cooked at the same time at various levels. What's more, with EasyService, a new Rack Control function, all the dishes can be served at the same time.



R SERE201W Combi Electric Oven - 20 GN 1/1



C A B	VOL./PESO Vol./Weight	VAC 400V-3N 50Hz (60 Hz optional)	POTENZA EL. CAMERA Oven cavity el. power	DISTANZA TRA LE TEGLIE Distance between the layers	DIM. CAMERA Cavity net dimension
(A x B x C) cm	m³/kg	kW	kW	mm	mm
99,5x83,5x185 20 GN 1/1	1,61 / 290	30,8	30	65	480x660x1430

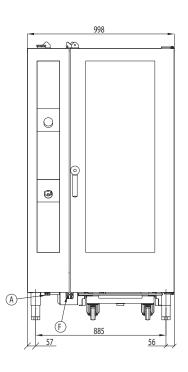
ACCESSORIES FOR PATISSERIE USE

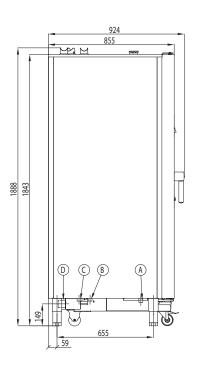
 2025120 Trolley for oven 16x(60x40) pitch 80.

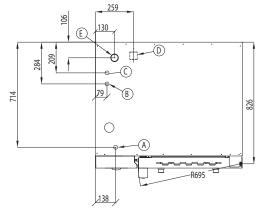
- A Electrical power inlet
- B Softened water inlet (G3/4)
- Drain connection(Ø50)
- E Cavity Vent (Ø50)
- F Detergent and rinse aid inlet

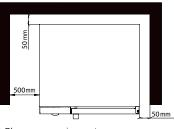
WATER QUALITY REQUIREMENTS

Hardness	. 60-100 ppm
TDS	<100 mg/L
PH Value	7.0-8.0
Cl ₂ Free chlorine	<0,5 mg/L
Cl Chloride	<20 mg/L
Alkalinity	<20 mg/L
SiO ₂ Silica	<10 mg/L









* Clearance requirements

NOTE

* Drain line must be vented