

## DOMINA PRO 700 - GLASS CERAMIC TOP

# VC77FE



## 4 PLATES ON ELECTRIC OVEN

### **TECHNICAL DATA:**

External dimensions - WxDxH (cm)	70x73x85
Nr. Plates 2,5 kW	2
Electric oven (kW)	5,3
IPX5	•

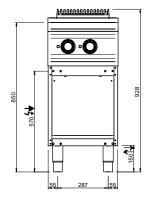
#### **ADDITIONAL TECHNICAL DATA:**

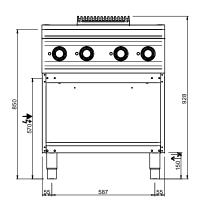
Oven dimensions - WxDxH (cm)	56x66x31
Total power (kW)	13,9
Supply (N)	400V 3N 50/60Hz
Weight (kg)	99
Volume (m3)	0,8

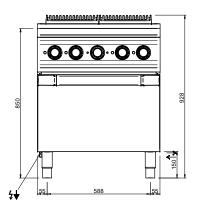
The sealed 6mm ceramic top offers high cleaning comfort thanks to the flat surface and cleanability of glass ceramic. It is watertight fi xed to the worktop, preventing any liquid infiltration. The heat is produced by means of electric elements underneath and transmitted by diffusion.

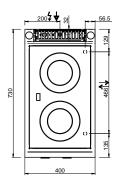
Independent temperature regulation for each cooking area, with 3 different power levels. Indicator lights show when each hotplate is active.

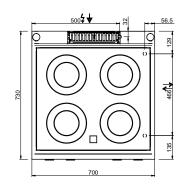


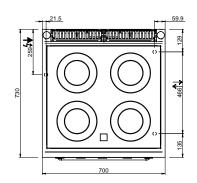












#### LEGENDA SIMBOLI / LEGEND



INGRESSO GAS / GAS INLET (EN 10226-1) Ø M 1/2"



ALIMENTAZIONE ELETTRICA / POWER SUPPLY



INGRESSO ACQUA / WATER INLET Ø M 1/2"



SCARICO ACQUA / OLII WATER / OILS DRAIN



ATTACCO EQUIPOTENZIALE / EQUIPOTENTIAL



REGOLAZIONE PIEDINI / FEET ADJUSTMENT (h 0/+50) / TOP VERSION (h 0/+5)