

WMC8947 Washing Machine



















■ Load capacity: 9kg; Drum size: 80L

■ Maximum spin speed: 1400 rpm

■ Finish: Touch Proof[™] Stainless steel

■ 26 programmes

Connection: 400V / 3ph / 16A / 50Hz / 7kW

■ Electrical reconfiguration: No

■ Pump and valve drain system machines available

■ Prepared for Auto Dosing: Yes

■ WiFi for ConnectLife: Yes

■ Prepared for payment systems (coin, card and AIRwallet): Yes

■ Tested over 30,000 cycles

Construction

Operating position: Front-operated

Capacity: 9kg

Door opening: 31cm

Door opening angle: 180°

Door opening: Left hinge

Material: Stainless steel

Base plate: Waterproof with flood sensor

Drum volume: 80L

Electrics

Connection power: 7,200W

Fuse: 16A

Electrical connection: 400V

Frequency: 50Hz

Length of power cable: 2.1m

Phases: 3



Connection of water/drain

Cold and hot water connection: Size 3/4"

(adapter 1/2" included)

Inlet hose: PEX inlet hose, able to withstand 10 bar

at 95°C (tested to over 50 years)

Drainage capacity: 201/min

Drain system: Drain valve or pump available

Dimensions

Dimensions (H × W × D): $850 \times 595 \times 706$ mm

Packaging dimensions: $920 \times 640 \times 776$ mm

Net weight: 92.5kg

Gross weight: 95.9kg **Adjustable feet:** 10mm

Depth with door open: 965mm

Inlet hose, length: 1,500mm

Inlet hose: 1,600mm

WMC8947 Washing Machine

Functions

Detection and automatic correction of imbalance

in the drum: Yes

Flood protection: Yes

Delayed start: Yes, up to 100 hours

Possible to connect and control via WIFI: Yes

Overheating protection: For motor and electronics

Performance

Residual humidity: 49%

Heater power: 7,000W

Temperature range: Cold - 90°C

Operations

Display type: TFT display

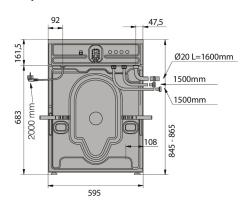
Language: CN, HR, CZ, DK, NL, EN, EE, FI, FR, DE,

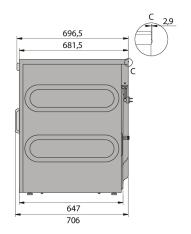
IT, JP, LV, LT, NO, PL, RU, SK, SL, ES, SE

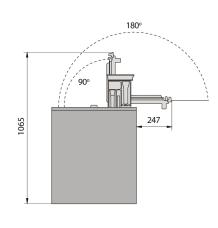
Detergent dispenser: Three compartment dispenser

Programmes		
Allergy cotton 60°C	White/Coloured wash 60°C Professional	Wool and hand wash 40°C
Allergy cotton 90°C	White/Coloured wash 40°C Professional	MOP wash 60°C
Allergy synthetics 60°C	Quick 60°C Professional	MOP wash 90°C
Drum cleaning	Quick 40°C Professional	Microfibre 40°C
Allergy synthetics 40°C	White/colour 20 °C	Microfiber wash 60°C
Eco 40-60 °C	Synthetic wash 40°C Professional	Disinfection 60°C
Rough wash 90°C	Drain	Disinfection 40°C
Rough wash 60°C	Spin	Disinfection 90°C
White wash 90°C Professional	Rinse	

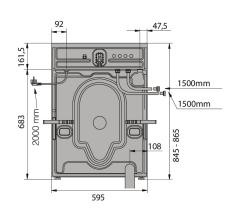
Pump version

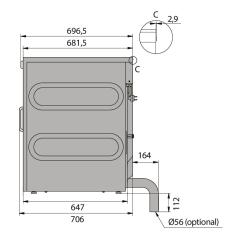


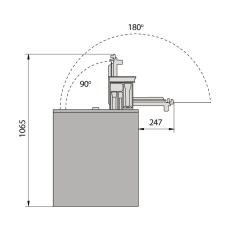




Valve version







DC Products

Unit 25 Lodge Hill Industrial Park, Westbury Sub Mendip, Somerset, BA5 1EY t: 01749 870055 e: sales@dcproducts.co.uk w: www.laundry.dcproducts.co.uk

